#### Status of muon g-2 theory

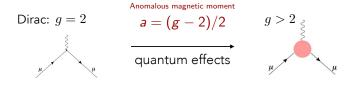
Christoph Lehner (University of Regensburg)

July 6, 2023 - Beauty 23

#### The magnetic moment and quantum corrections



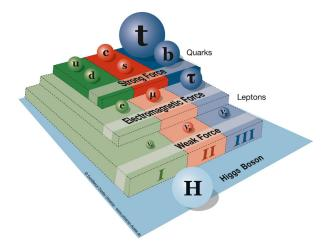
The *g*-factor in  $\vec{\mu} = g\left(\frac{e}{2m}\right)\vec{S}$  describes the strength of coupling to a magnetic field, which can be measured and computed from theory **very** precisely.



The quantum effects arise from virtual particle contributions from all known **and unknown** particles.

By comparing high-precision experiments and theory, we have the potential to learn about such contributions of new particles.

#### Contributions from known particles: The Standard Model



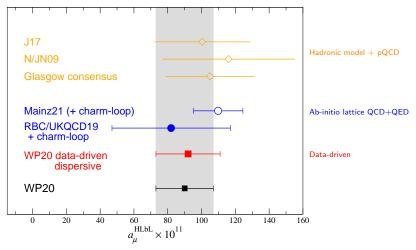
Open questions: dark matter, size of matter-antimatter asymmetry, origin of neutrino masses,  $\ldots \Rightarrow$  Standard Model is incomplete

Contributions from known particles: The Standard Model  $a_{\mu}(SM) = a_{\mu}(QED) + a_{\mu}(Weak) + a_{\mu}(Hadronic)$ QED  $116584718.9(1) \times 10^{-11}$ 0.001 ppm Weak  $153.6(1.0) \times 10^{-11}$ 0.01 ppm Hadronic... ... Vacuum Polarization (HVP)  $6845(40) \times 10^{-11}$ 0.37 ppm  $\alpha^2$ [0.6%]...Light-by-Light (HLbL)  $92(18) \times 10^{-11}$ 0.15 ppm [20%]

Numbers from Theory Initiative Whitepaper

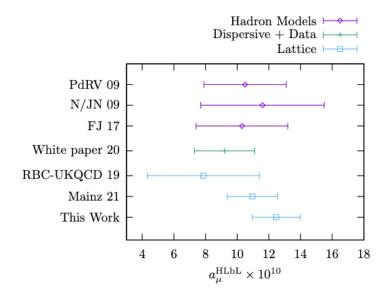
#### Uncertainty dominated by hadronic contributions

### Status of hadronic light-by-light contribution

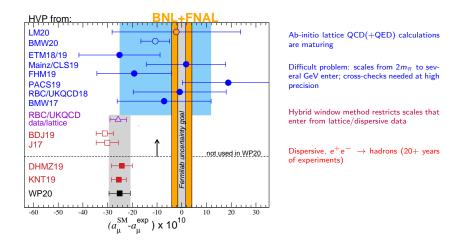


Systematically improvable methods are maturing; uncertainty to  $a_{\mu}$  controlled at 0.15ppm; cross-checks detailed in Theory Initiative whitepaper

#### RBC/UKQCD 23 update (2304.04423)



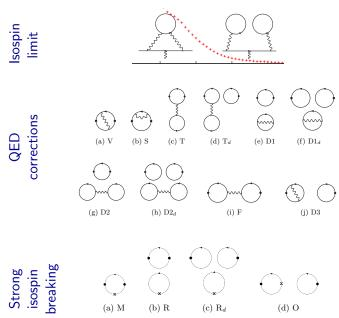
#### Status and impact of hadronic vacuum polarization contribution



Now first published lattice result with sub-percent precision available (BMW20), cross-checks are crucial to establish or refute high-precision lattice methodology

### Consistency of lattice results

### Diagrams



## Overview of individual contributions

#### Diagrams – Isospin limit

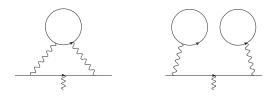
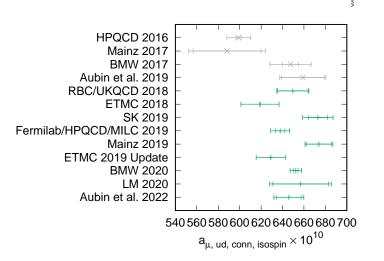


FIG. 1. Quark-connected (left) and quark-disconnected (right) diagram for the calculation of  $a_{\mu}^{\rm HVP \ LO}$ . We do not draw gluons but consider each diagram to represent all orders in QCD.

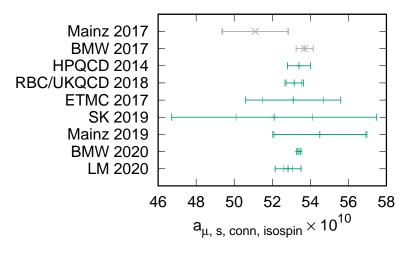




#### Some tensions to be understood

#### Strange

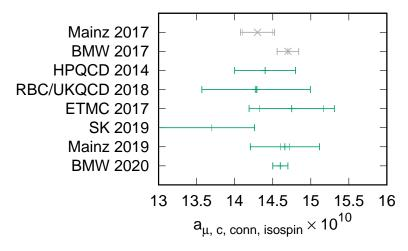




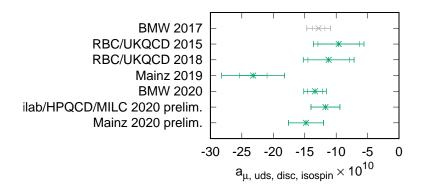
9 / 29

#### Charm

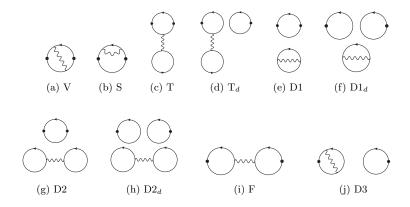




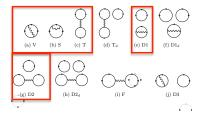


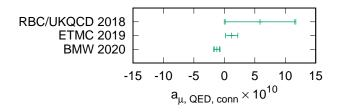


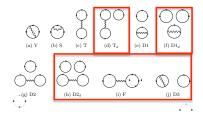
#### Diagrams – QED corrections

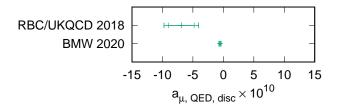


For diagram F we enforce exchange of gluons between the quark loops as otherwise a cut through a single photon line would be possible. This single-photon contribution is counted as part of the HVP NLO and not included for the HVP LO.



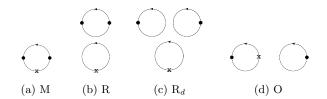






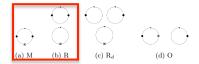
#### Attention needed

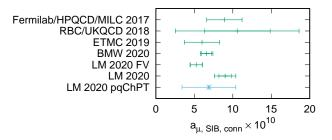
#### Diagrams – Strong isospin breaking

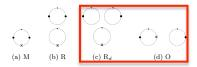


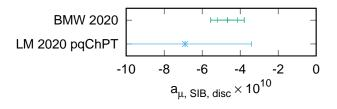
For the HVP R is negligible since  $\Delta m_u \approx -\Delta m_d$  and O is SU(3) and  $1/N_c$  suppressed.

Lehner, Meyer 2020: NLO PQChPT: FV effects in connected and disconnected cancel but are each significant  $O(4 \times 10^{-10})$ ; PQChPT expects cancellation between connected and disconnected contribution  $a_{\mu}^{\rm SIB,\ conn.} = -a_{\mu}^{\rm SIB,\ disc.} = 6.9 \times 10^{-10}$ 









# Attention on light-quark isospin-symmetric contribution and QED disconnected contribution

#### Lattice QCD - Time-Moment Representation

Starting from the vector current  $J_{\mu}(x) = i \sum_{f} Q_{f} \overline{\Psi}_{f}(x) \gamma_{\mu} \Psi_{f}(x)$  we may write

$$a_{\mu}^{\mathrm{HVP \ LO}} = \sum_{t=0}^{\infty} w_t C(t)$$

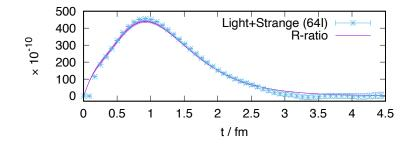
with

$$C(t)=rac{1}{3}\sum_{ec{x}}\sum_{j=0,1,2}\langle J_j(ec{x},t)J_j(0)
angle$$

and  $w_t$  capturing the photon and muon part of the HVP diagrams (Bernecker-Meyer 2011).

The correlator C(t) is computed in lattice QCD+QED at physical pion mass with non-degenerate up and down quark masses including up, down, strange, and charm quark contributions. The missing bottom quark contributions are computed in pQCD.

# Lattice QCD – Example of correlation function C(t) (RBC/UKQCD18)



Large discretization errors at short distance, large finite-volume errors and statistical errors at large distance

#### Window method (introduced in RBC/UKQCD 2018)

We therefore also consider a window method. Following Meyer-Bernecker 2011 and smearing over t to define the continuum limit we write

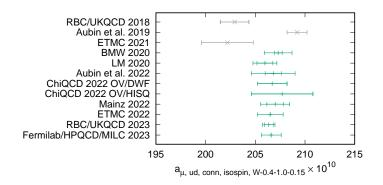
$$a_{\mu}=a_{\mu}^{\mathrm{SD}}+a_{\mu}^{\mathrm{W}}+a_{\mu}^{\mathrm{LD}}$$

with

Θ

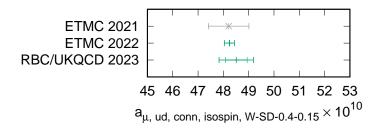
$$\begin{split} a_{\mu}^{\mathrm{SD}} &= \sum_{t} C(t) w_{t} [1 - \Theta(t, t_{0}, \Delta)] \,, \\ a_{\mu}^{\mathrm{W}} &= \sum_{t} C(t) w_{t} [\Theta(t, t_{0}, \Delta) - \Theta(t, t_{1}, \Delta)] \\ a_{\mu}^{\mathrm{LD}} &= \sum_{t} C(t) w_{t} \Theta(t, t_{1}, \Delta) \,, \\ (t, t', \Delta) &= [1 + \tanh \left[ (t - t') / \Delta \right] \right] / 2 \,. \end{split}$$

All contributions are well-defined individually and can be computed from lattice or R-ratio via  $C(t) = \frac{1}{12\pi^2} \int_0^\infty d(\sqrt{s}) R(s) s e^{-\sqrt{s}t}$  with  $R(s) = \frac{3s}{4\pi\alpha^2} \sigma(s, e^+e^- \to had).$  $a^{\rm W}_{\mu}$  has small statistical and systematic errors on lattice! Use these windows as a lattice internal cross-check



Isospin-symmetric light quark-connected contribution to  $a_{\mu}^{\rm W}$  for  $t_0=0.4$  fm,  $t_1=1.0$  fm;

Use these windows as a lattice internal cross-check



Isospin-symmetric light quark-connected contribution to  $a_{\mu}^{\text{SD}}$  for  $t_0 = \text{fm}$ ; consistent with pQCD (RBC/UKQCD 2023)

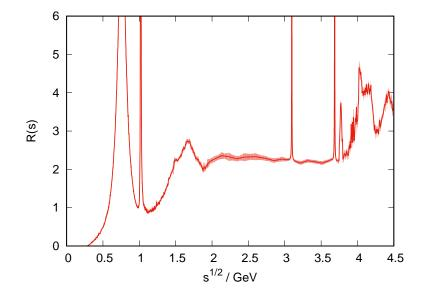
#### Summary of current status

Short distance window (up to t<sub>0</sub> = 0.4 fm) dominated by pQCD; consistency between LQCD and LQCD/pQCD

▶ Intermediate window ( $t_0 = 0.4$  fm,  $t_1 = 1.0$  fm); consistency between different LQCD results established

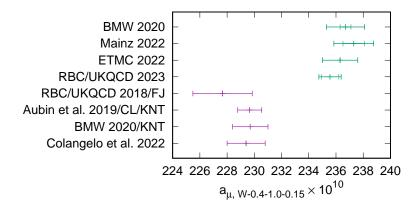
The long-distance window is at this point not yet independently checked! Only BMW20 result at sub-percent precision. This is expected to change over the next year!

### Consistency of lattice results with R-ratio

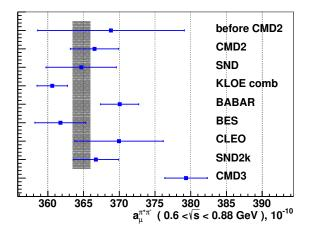


 $R(s) = rac{3s}{4\pi lpha^2} \sigma(s, e^+e^- 
ightarrow {
m had}), \quad C(t) = rac{1}{12\pi^2} \int_0^\infty d(\sqrt{s}) R(s) s e^{-\sqrt{s}t}$ 

Situation before CMD3:



Tensions in dispersive two-pion channel: From arXiv:2302.08834



Lattice has now converged for short-distance and intermediate windows. Difficult to come up with single dispersive number at this point. If fluctuation up to CMD3 is taken as systematic error for dispersive result, tension in intermediate window between lattice and dispersive disappears.

#### Once R-ratio is understood again compare LQCD/R-ratio

If there is a shift in R-ratio, it crucially depends on which energy to understand what the impact on  $\Delta \alpha$  and EW precision physics is.

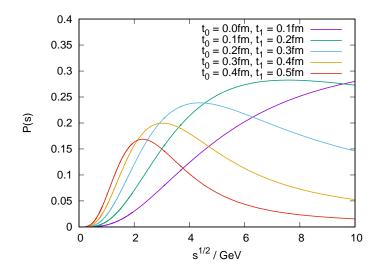
Express Euclidean Windows in time-like region:

$$a_{\mu} = \int_{0}^{\infty} ds \, R(s) \mathcal{K}(s) \tag{1}$$

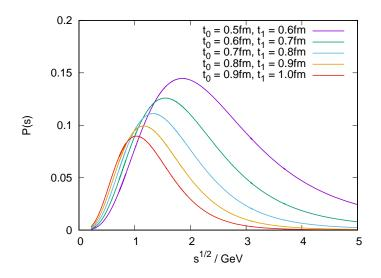
and window

$$a_{\mu}^{\mathrm{W}} = \int_{0}^{\infty} ds \, R(s) K(s) P(s) \,. \tag{2}$$

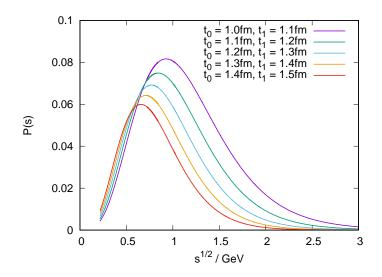
#### Phys.Lett.B 833 (2022) 137313



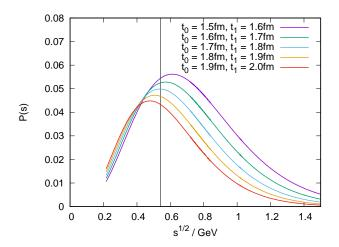
Study of windows for different  $t_0$  and  $t_1$  can give some energy resolution!



Study of windows for different  $t_0$  and  $t_1$  can give some energy resolution!

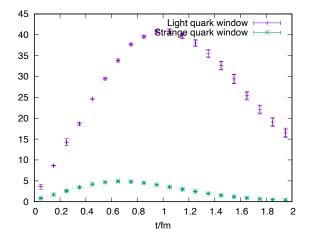


Study of windows for different  $t_0$  and  $t_1$  can give some energy resolution!



Below black line, we can use Lellouch-Lüscher-Meyer formalism to get R(s) from lattice directly! Programs for this by FHM, Mainz, and RBC/UKQCD.

First results for more windows already available - Lehner & Meyer 2020



Here:  $t_0 = t$ ,  $t_1 = t + 0.1$ fm No results for QED, SIB, and charm contribution yet available.

# First results for more windows already available - Lehner & Meyer 2020

Total			657(26)(12)	52.83(22)(65)					
0.0	0.1	0.15	3.60(00)(59)						
0.1	0.2	0.15	8.649(03)(73)	1.666(01)(12)					
0.2	0.3	0.15	14.27(01)(82)	2.57(00)(16)					
0.3	0.4	0.15	18.67(02)(35)	3.448(05)(65)					
0.4	0.5	0.15	24.617(35)(63)	4.170(07)(20)					
0.5	0.6	0.15	29.47(06)(29)	4.666(10)(59)					
0.6	0.7	0.15	33.85(10)(37)	4.866(13)(74)	0.0	0.2	0.15	12.25(00)(52)	2.48(00)(11)
0.7	0.8	0.15	37.71(14)(15)	4.799(16)(39)	0.2	0.4	0.15	32.95(03)(48)	6.02(01)(10)
0.8	0.9	0.15	39.55(20)(21)	4.505(17)(44)	0.4	0.6	0.15	54.08(10)(29)	8.837(18)(74)
0.9	1.0	0.15	40.77(27)(31)	4.058(19)(65)	0.6	0.8	0.15	71.55(24)(38)	9.666(29)(91)
1.0	1.1	0.15	40.86(44)(41)	3.527(19)(76)	0.8	1.0	0.15	80.33(47)(44)	8.56(04)(10)
1.1	1.2	0.15	39.81(54)(42)	2.973(19)(75)	0.3	1.0	0.15	224.6(0.8)(1.1)	30.51(08)(25)
1.2	1.3	0.15	38.10(65)(51)	2.441(18)(77)	0.3	1.3	0.15	343.1(2.6)(2.0)	39.45(13)(35)
1.3	1.4	0.15	35.54(77)(53)	1.955(17)(67)	0.3	1.6	0.15	441.0(5.1)(3.4)	44.12(17)(49)
1.4	1.5	0.15	32.70(88)(56)	1.534(15)(60)	0.4	1.0	0.15	205.97(79)(90)	27.06(08)(21)
1.5	1.6	0.15	29.50(100)(58)	1.181(13)(52)	0.4	1.3	0.15	324.6(2.6)(1.9)	36.01(13)(36)
1.6	1.7	0.15	25.51(81)(66)	0.894(12)(44)	0.4	1.6	0.15	422.4(5.1)(3.5)	40.68(17)(51)
1.7	1.8	0.15	22.20(85)(66)	0.667(10)(37)	0.4	1.0	0.05	216.5(0.8)(6.2)	27.9(0.1)(1.1)
1.8	1.9	0.15	19.18(86)(67)	0.491(08)(30)	0.4	1.0	0.1	209.80(77)(79)	27.70(08)(21)
1.9	2.0	0.15	16.59(89)(75)	0.357(07)(24)	0.4	1.0	0.2	202.10(82)(91)	26.24(08)(21)

 $t_0/\text{fm} t_1/\text{fm} \Delta/\text{fm} a_{\mu}^{\text{id},\text{conn.},\text{isospin}} 10^{10} a_{\mu}^{\text{s},\text{conn.},\text{isospin}} 10^{10}$ 

More results expected by other collaborations soon! See also study of  $a_{\mu}^{\rm SD}(t_0)$  for different  $t_0$  by Fermilab/HPQCD/MILC22.

### Summary

- Lattice QCD making steady progress towards full first-principles determination of HVP and HLbL at FNAL E989 target precision.
- ► HLbL converged, no surprises.
- HVP  $a_{\mu}^{\text{SD}}$  contribution converged between LQCD and pQCD, no surprises.
- ► HVP  $a_{\mu}^{W}$  contribution converged in LQCD,  $O(6 \times 10^{-10})$  higher than previous dispersive consensus (before CMD3)
- HVP a<sup>LD</sup><sub>μ</sub> next focus of LQCD community. We may expect high-precision results this year!